

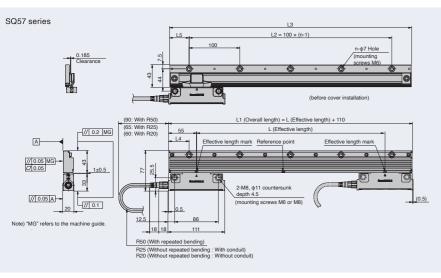
- (\*1) For effective length exceeding 3,740 mm, please contact our sales department. (\*2) For effective length exceeding 3,770 mm, please contact our sales department.
- SQ47 series

  L1 (Overall length) = L (Effective length) + 136

  L2 = (100) × (n-1)

  R50 (With repeated bending)
  R52 (Without repeated bending)
  R50 (Without







Please contact us for more details.

To use this product safely, please read the instruction manual carefully and thoroughly prior to usage. •Magnescale reserves the right to change products and specifications without prior notice.

#### Magnescale Co., Ltd.

 International Sales Department
 3-1-4 Edagawa, Koto-ku, Tokyo 135-0051, Japan
 TEL.+81(0)3-6632-7924

 Magnescale Americas Inc.
 1 Technology Drive, Suite F217, Irvine, CA 92618, USA
 TEL.+1(949)727-4017

 Magnescale Europe GmbH
 Antoniusstrasse 14, 73249 Wernau, Germany
 TEL.+49(0)7153-934-291

 Service & Parts
 45 Suzukawa, Isehara-shi, Kanagawa 259-1146, Japan
 TEL.+81(0)463-92-2132

#### http://www.magnescale.com

MAGNESCALE and SmartSCALE is a trademark or registered trademark of Magnescale Co., Ltd., Japan The contents of this literature are as of Mar. 2023
SmartABS-EA02C
C. 2303 CB 500

Magnescale Co., Ltd.



Stronger resistance to harsh environments

## Stronger resistance to harsh environments

Air purging not necessary

## Wide gap and clearance tolerance

Gap between scale and head: 2 times greater than current model.

Clearance tolerance between scale and head: 5 times greater than current model.

185µm ± 100µm Scale recording surface

Magnetic sensor(TMR)

## Separate type simple architecture

Space saving design by bearingless and miniaturization enables encoders to install near works and multiple encoders in one axis.





## 5nm high-resolution

Achieves best in class 5nm resolution by utilizing the latest interpolation technology with a newly developed algorithm.

#### Sealed structure with IP67 grade

The magnetic encoder and detection device are fully protected by a  $50\mu m$  thin metal cover.


High resistance to coolant/water splashing and to sludge/metal chips provides stable operation under harsh environments.

# New to new The output detection

#### Principle

#### Detection Principle

A thin-film MR element with a high-precision, low-distortion pattern arrangement is used as the detecting element. The resistance value of the MR element changes when the magnetic field acting on the element changes due to an alteration in the relative position between the element and the magnetic media. This change in resistance value is read electronically to detect the amount of positional change.

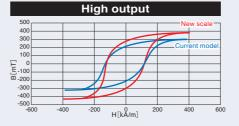


## 

#### New technology

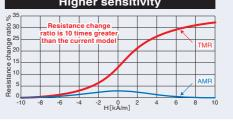
#### Development of a new magnetic medium

The output detection signal has improved 30% by changing the composition and consistency of the magnetic medium of the scale, and by improving the production method.



### The development of a high sensitivity sensor using a new TMR device

Utilizes a low strain sensor enabling 10 times higher sensitivity compared to the current model by the development of a TMR element based on the Spin-Valve method.



#### New interpolation calculation method

Achieves 5nm resolution and improves interpolation accuracy by utilizing a new interpolation calculation method

